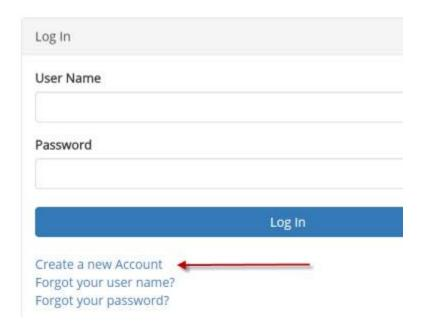
## **Manual Account Creation:**

Manual account creation is a two step process. First completing the Account Creation page pictured below, and then activating your account by clicking a link in e-mail sent to the e-mail provided on the Account Creation page. With this process, Dynamic Forms is authenticating that the person creating the account is the owner of that e-mail address.

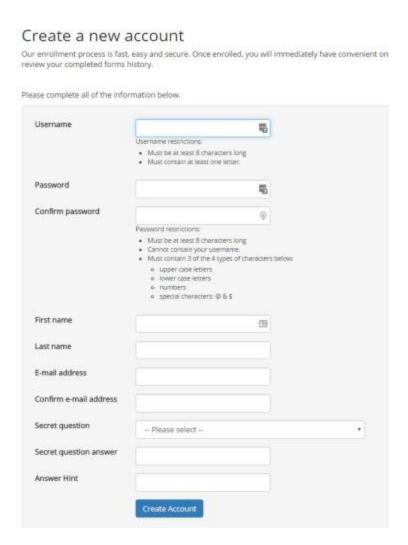
## Step One:

Visit https://dynamicforms.ngwebsolutions.com and click the "Create a New Account" link.

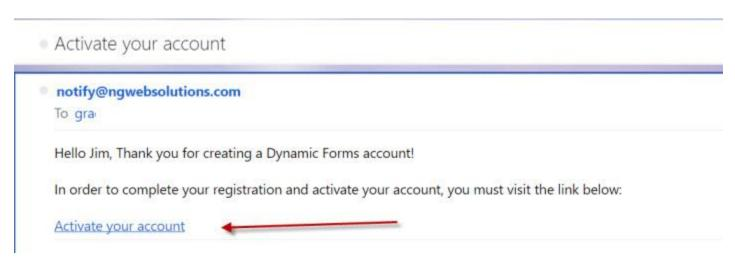


Then complete this "Create a new account" page, and click the "Create Account" button.

An activation e-mail will be sent to the e-mail you provided on this page.



Lastly, open your e-mail to find the Activation e-mail sent and click the link provided.



After clicking the account, you will automatically be logged in and after clicking on the "Continue" button below, you will directed to the form you requested or the basic user home page if you were not moving to a form.

## Account Activated

Congratulations, you have successfully activated your account.

Continue